UNIVERSITY OF BRADFORD
MAKING KNOWLEDGE WORK™

SAINT Support Team

Blackboard feed for passed modules

COPYRIGHT

The University of Bradford retains copyright for this material, which may not be reproduced without prior written permission

SAINT screen shot(s) reprinted by permission from Tribal Technology Limited

Business Objects screen shot(s) reprinted by permission from Business Objects UK

Microsoft [Excel] screen shot(s) reprinted by permission from Microsoft Corporation. Microsoft is a registered trademark and Windows is a trademark of Microsoft Corporation

The SAINT team welcomes feedback on its documentation. Please email any comments on the content of this document to saint@bradford.ac.uk

For other SAINT documentation please see:
http://www.brad.ac.uk/admin/SAINT/trainingdocs.html

CONTENTS

1. Why do students need Blackboard access for modules they have passed? 4
2. Finding passed modules 4
3. Updating SMR 5
4. Removing access to Blackboard 6

1. Why do students need Blackboard access for modules they have passed?

Students who have failed more than 70 credits will be required by the Board of Examiners to repeat the year with attendance. This includes attendance at scheduled teaching and learning activities and undertaking supplementary assessment during the next academic session in all modules in which they have failed to obtain 40%. They will be formally recorded as repeating the year with attendance and will be charged a full year fee. They will also be advised to attend lectures and seminars in modules which they have already passed but they will ***not*** be registered on those modules in SAINT and are ***not*** required to undertake assessment.

Students who are undertaking supplementary assessment in individual modules in 70 credits will not be advised to attend lectures and seminars in modules which they have already passed.

Students who are repeating the year with attendance and who wish to attend the sessions for modules that they have previously passed should inform their School that they wish to do so. The responsibility for informing the School lies with the student and they should be advised accordingly. The student SMR record for the year in which they have failed the module will need to be amended to enable the module materials to be made available to them on Blackboard in the next year

2. Finding passed modules

Students who are repeating the year with attendance and who are required to undertake supplementary assessment during the next academic session will have the previous years SMR record flagged with RA (Repeat with Attendance). The modules that have been passed will show a P in the agreed grade field. See figure 1.

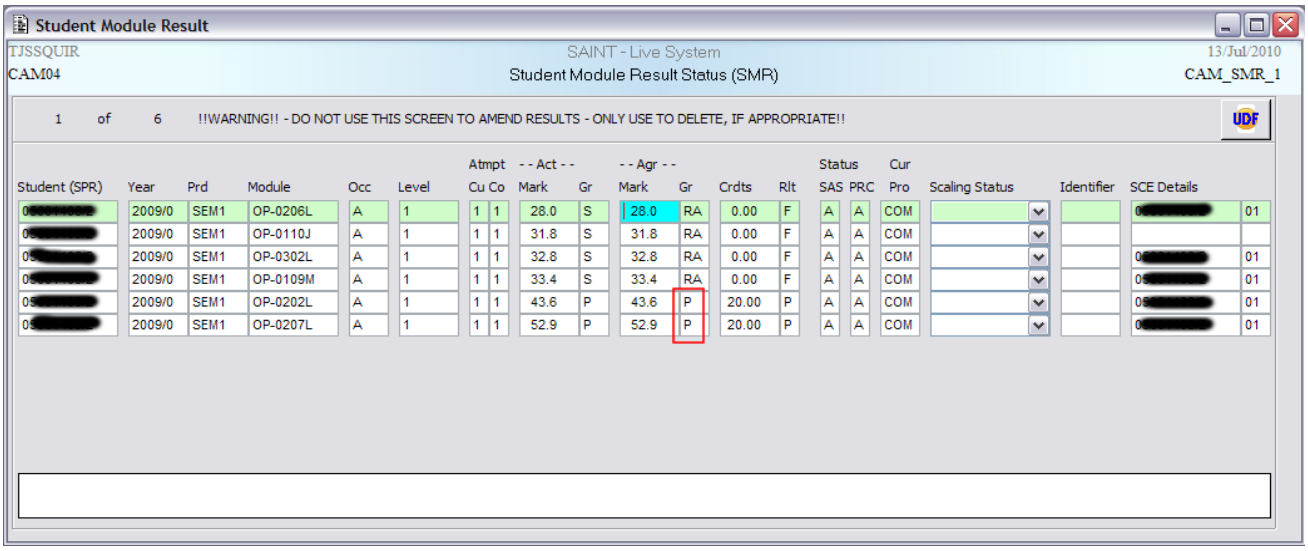

Student (SPR)	Year	Prd	Module	Occ	Level	Atmpt Cu	Atmpt Co	Act Mark	Act Gr	Agr Mark	Agr Gr	Crdts	Rlt	Status SAS	Status PRC	Cur Pro	Scaling Status	Identifier	SCE Details	
[redacted]	2009/0	SEM1	OP-0206L	A	1	1	1	28.0	S	28.0	RA	0.00	F	A	A	COM			[redacted]	01
[redacted]	2009/0	SEM1	OP-0110J	A	1	1	1	31.8	S	31.8	RA	0.00	F	A	A	COM				
[redacted]	2009/0	SEM1	OP-0302L	A	1	1	1	32.8	S	32.8	RA	0.00	F	A	A	COM			[redacted]	01
[redacted]	2009/0	SEM1	OP-0109M	A	1	1	1	33.4	S	33.4	RA	0.00	F	A	A	COM			[redacted]	01
[redacted]	2009/0	SEM1	OP-0202L	A	1	1	1	43.6	P	43.6	P	20.00	P	A	A	COM			[redacted]	01
[redacted]	2009/0	SEM1	OP-0207L	A	1	1	1	52.9	P	52.9	P	20.00	P	A	A	COM			[redacted]	01

Figure 1.

3. Updating SMR

Once the module has been identified, the value on UDF4 needs to be updated to a ‘Y’. The UDF is labelled “Pass to BB for next year?”.

To do this select the module record to be updated and click on the UDF button on the top right hand corner of the SMR window. See figure 2.

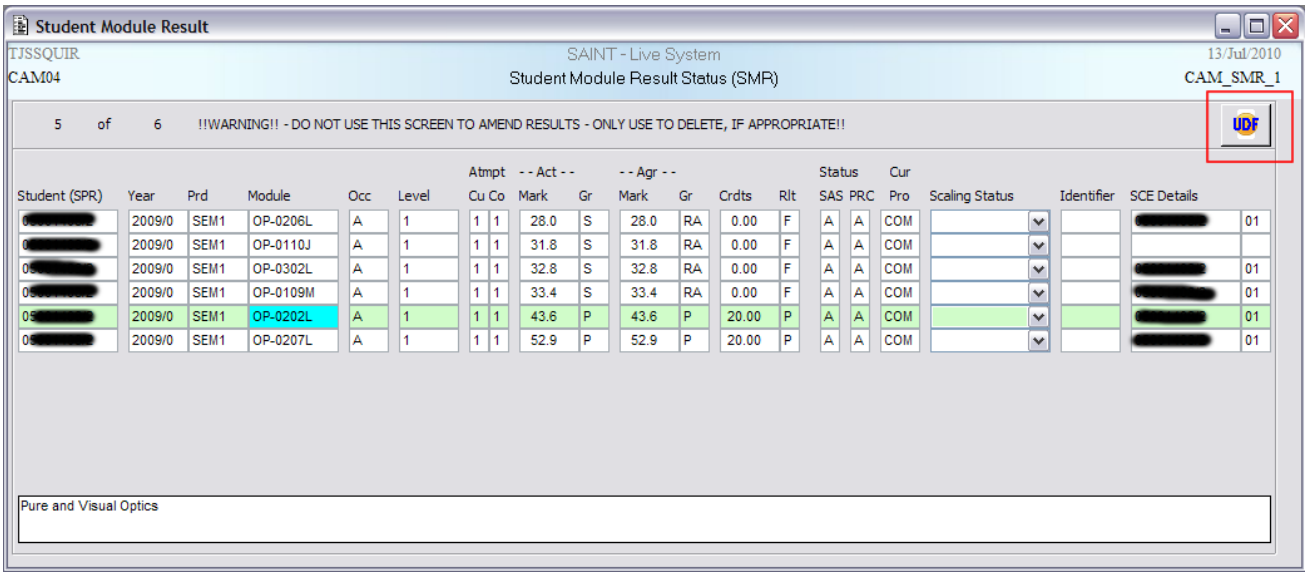

Figure 2.

Enter the value ‘y’ in the correct box, next to where it says “Pass to BB for next year?”, click APPLY then store the record in the usual way. See Figure 3.

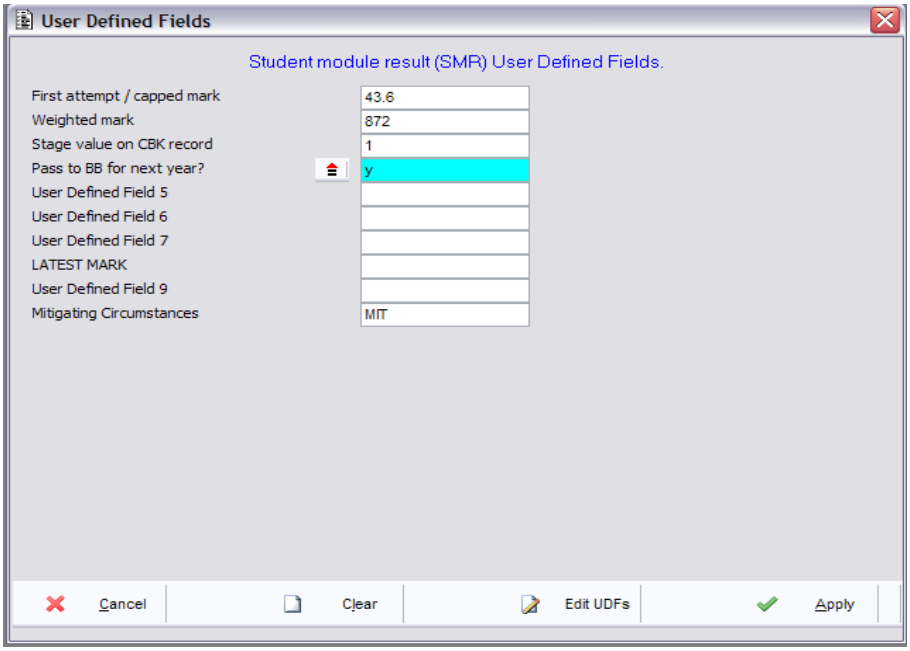

Figure 3.

4. Removing access to Blackboard

To remove access to Blackboard for this module for this student, remove the ‘Y’ from the UDF, click APPLY, then store in the usual way.